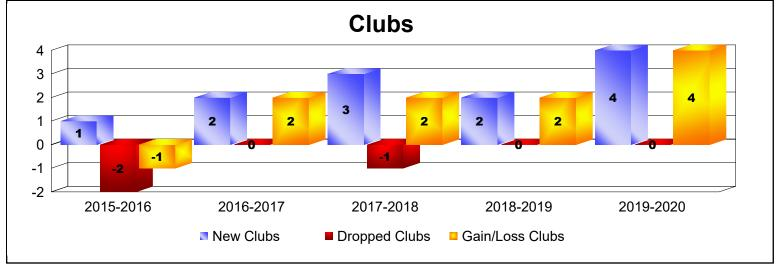
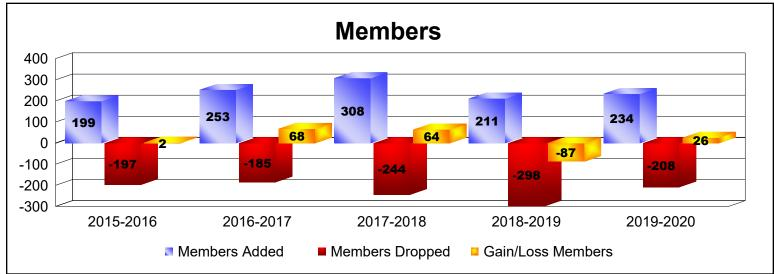
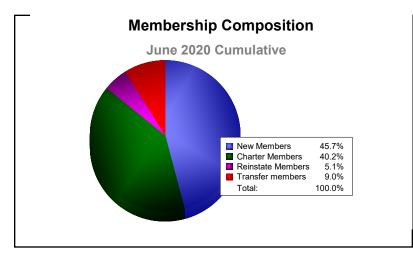
District LD 5

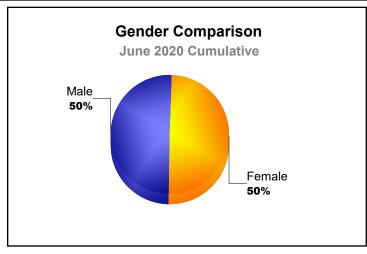
As of June 2020 Cumulative

Year	New Clubs	Dropped Clubs	Gain/ Loss Clubs	New Members	Charter Members	Reinstate Members	Transfer Members	Total Member Added	Total Members Dropped	Gain/ Loss Members
2015-2016	1	-2	-1	159	25	10	5	199	-197	2
2016-2017	2	0	2	188	46	7	12	253	-185	68
2017-2018	3	-1	2	191	102	7	8	308	-244	64
2018-2019	2	0	2	139	51	10	11	211	-298	-87
2019-2020	4	0	4	107	94	12	21	234	-208	26
Average	2	-1	2	157	64	9	11	241	-226	15









MBR0065 Page 1 of 1 7/7/2020 3:39:01AM